MONDAY 3\PAUGUST 2020


Lesson 1

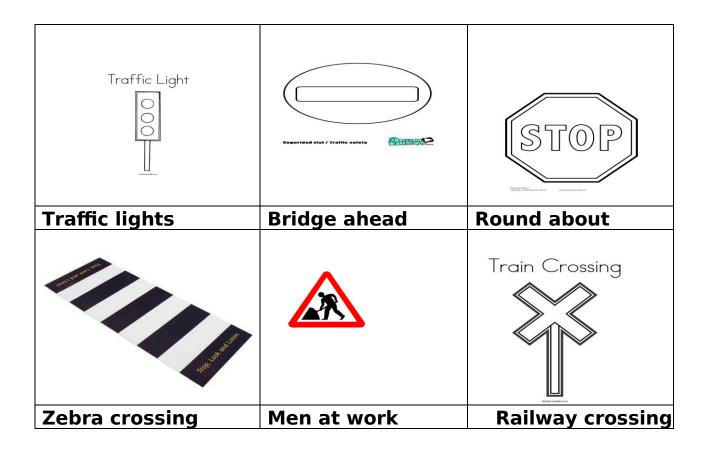
TRAFFIC ROAD SIGNS

New words

Bridge, ahead, parking, danger, humps, orange, traffic, lights

Examples of traffic road signs





Activity

- 1. Observing road signs (real)
- 2. Draw and name any three road traffic signs

TUESDAY, ISEPTEMBER 2020

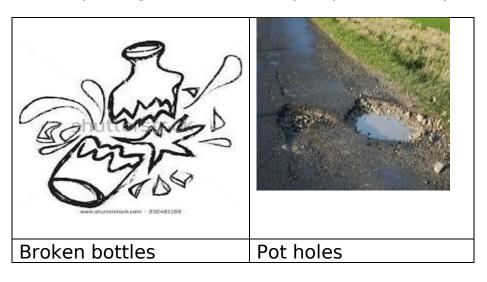
Lesson 2

DANGEROUS THINGS ON THE ROAD

New words

Electric wires broken land slides bottles

Water passages sharp objects poor waste disposal



ACTIVITY

- 1. Write down two dangerous things we find on the way.
- 2. Draw these things dangerous things we find on the way.
- a) broken bottles

b) razorblade.

LESSON 2

WEDNESDAY, P2 SEPTEMBER 2020

Dangerous things on the road

- Pot holes
- Electric wires
- Land slides
- Broken bottles
- Falling rocks
- Big stones
- Nails
- Floods
- Open water passages

ACTIVITY.

- **1.** Write down two things we find on the way.
- 2. Draw these dangerous things we find on the road .

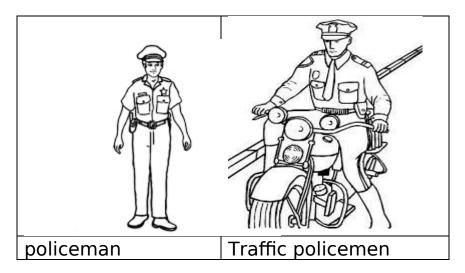
LESSON 3

THURSDAY, P3SEPTEMBER 2020

People who help us in traffic e.g

- Policeman / police woman
- Parents
- Teachers
- Older children
- Wardens
- Lollipop men / women

People who help us to cross the road



Activity

- 1. Draw and name any two people who help in traffic.
- 2. Why do we need traffic policemen on the road?

LESSON 5

FRIDAY, T4 SEPTEMBER 2020

Dangerous things on the road and what they cause.

Pot holes - damage vehicles when they fall into them

Landslides - block roads

Nails - pierce tyres

Electric wires - block roads and cause electric shock

Water / floods - damage roads / stops the engine

Broken bottles - cause cuts to people and tyres

Broken trees - block roads

Big stones - damage cars

Poor waste - disposal cause slides

Activity.

- 1. How are these things dangerous on the road?
 - a) Pot holes
 - b) Nails
- 2. Read and spell these words.

Pot holes Landslides Nails Electric wires Water / floods